

BROCHURE

Superstrut[®] Metal Framing Channel & Accessories



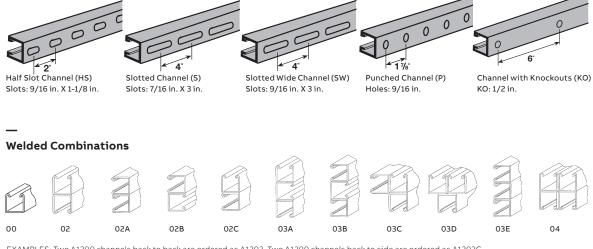


• This guide presents a summary of the Superstrut® products, for details regarding our complete offering, consult our "Metal Framing, Fastening and Identification" catalogue at tnb.ca.abb.com or contact your local representative.

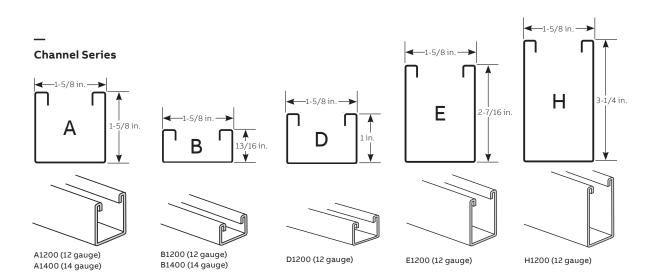
Channels

The Superstrut system is designed with many time-saving features and provides solutions for various applications such as;





EXAMPLES: Two A1200 channels back to back are ordered as A1202. Two A1200 channels back to side are ordered as A1202C.



Time Saving Solutions



Cobra® Clamp


One-piece, heavy duty construction, ready to install, right out of the box. Use to attach and support a full range of EMT & rigid conduits from 1/4 to 4 in. trade sizes.


			Trade Size (in.)	Cable O.D.
	Cat. No.	EMT	Rigid Conduit	Range (in.)
	CPC025	1/4	1/4	0.312 - 0.600
	CPC050	1/2	1/2	0.650 - 0.890
	CPC075	3/4	3/4	0.860 - 1.110
	CPC100	1	1	1.100 - 1.400
	CPC125	1-1/4	1-1/4	1.400 - 1.725
	CPC150	1-1/2	1-1/2	1.690 - 1.980
	CPC200	2	2	1.980 - 2.576
	CPC250	2-1/2	2-1/2	2.576 - 3.060
	CPC300	3	3	3.060 - 3.626
	CPC350	3-1/2	3-1/2	3.626 - 4.126
	CPC400	4	4	4.126 - 4.626



Bat Clip™

Flexible conduit hanger, attaches ExpressTray® to strut.





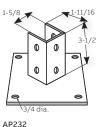
H122 Trapnut[™] Strut Fastener

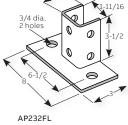
Reduces time to install trapeze framing and support. Closes at any desired position, can be removed and reused.

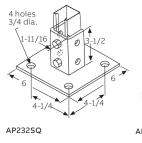
	Cat. No.	Size (in.)	Design load (lb)
7 0	H 122 1/4 EG	1/4	150
6	H 122 3/8 EG	3/8	590
	H 122 1/2 EG	1/2	1080

Post bases and accessories

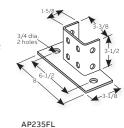
Post bases

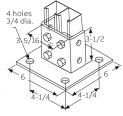












AP235SQ

Threaded rod

Threaded rod is used to suspend metal framing channel from ceilings. Available thread sizes: 1/4 to 1 in.



H104 Series

Universal channel cone nuts

One size fits all strut depths. Used to connect modular framing channels to accessories. (Available in a GoldGalv® finish)



UCN Series

U shape channel inside joiner SJ-12-PG is for A1200 Series.

SJ-14-PG is for A1400 Series.



SJ-12-PG SJ-14-PG

Cable tie mounting base Fits all 1-5/8 in. channels.





Spring nut

Self-aligning spring nuts are designed to provide resistance to pull-out and side slip. Available sizes:1/4 to 5/8 in.



A100 & B100 Series

Strut cover & end cap For a clean finish and professional appearance after wiring has been completed. Available in pre-galvanized and plastic.



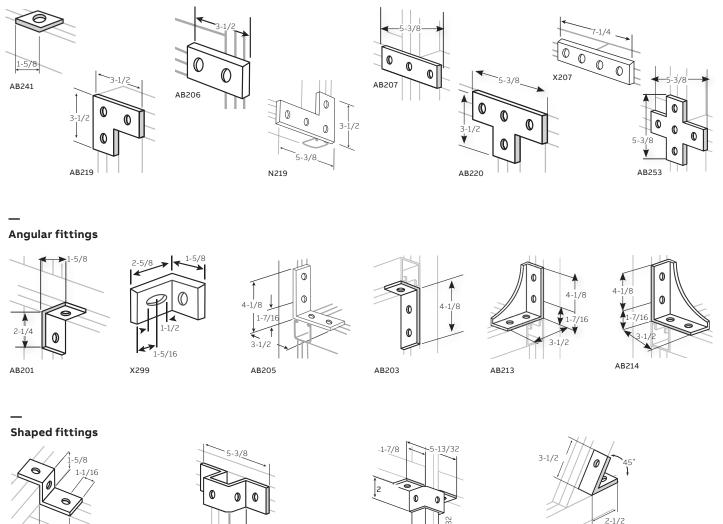


AB844 Series

A243-1EGC For A1200 channels.

Fittings for an easy installation

Flat fittings





2-5/16

AB227



2-1/8

A209

Nickel-plated magnets embedded in the most popular Superstrut steel fittings. Adds convenience and safety to strut assembly by eliminating the need to manually hold fittings and strut together while installing bolts, nuts and rods.

1-5/8

AB228

A210



AB241M Square Washers for 1/4 to 1/2 in. bolts



90° Angle

Fitting

1-21/32

1-5/8

AW220



90° Angle

Fitting

1-5/8

AB239



AB219M

L-Bracket

Flat

AB225

-5/8

2



5

AB226

AB220M Flat L-Bracket

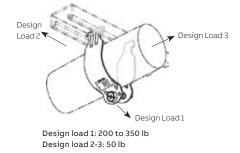
4-7/8

Cable and Pipe Clamps to install quickly and securely

Quik clamp[™]

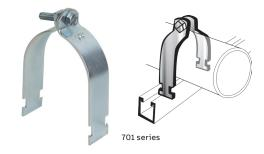
One-piece construction integral bolt and captive nut for EMT & rigid conduits 1-1/2 to 4-11/16 in. trade sizes.





Conduit & pipe clamp

Two-piece, heavy-duty construction for EMT & rigid conduits; 1/2 to 4 in. trade sizes.Machine screw and nut included.

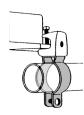


Conduit & pipe hanger

Accommodates 3/8 in. up to 4 in. EMT & rigid conduits Load rating 500 lb



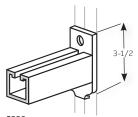




6H-B with bolt and hex nut

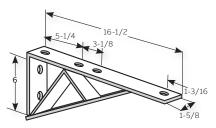
6H-TB Threaded with bolt

S251 / S256 Load rating 500 to 1,650 lb

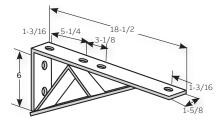


S256 Load rating 250 to 1,000 lb

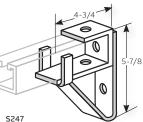
Support brackets



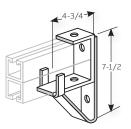
S222 Load rating 750 lb to 1,000 lb



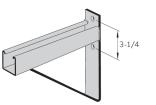
S226 Load rating 750 to 1,000 lb



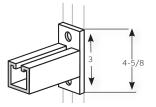
Load rating 3,650 in. lb to 5,250 in. lb



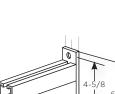
S248 Load rating 7,550 in. lb to 10,800 in. lb



S249 Load rating 600 to 1,600 lb



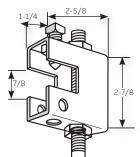
S250 Load rating 400 to 1,500 lb

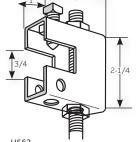


6

Beam Clamps and Hanger Supports

Beam clamps for hanging rods

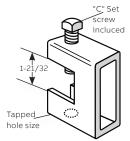




1-7/8

U562 For rod size 1/2 in. Load rating 500 to 800 lb

U563 For rod size 3/8 in. Load rating 240 to 400 lb

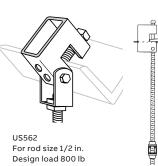


U564 For rod size 3/8 in. -1/2 in. -5/8 in. Load rating 1,300 to 3,150 lb

For rod size 1/2 in.

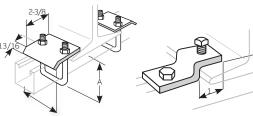
Design load 1,200 lb

UM562

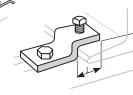


US562 For rod size 1/2 in. Design load 800 lb

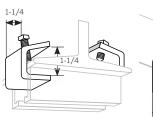
Beam clamps for mounting channel



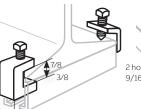
U501-U502 Load rating 2,150 to 3,000 lb.



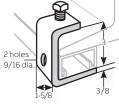
U510 Load rating 800 to 1,000 lb



U514 Load rating 750 lb per pair

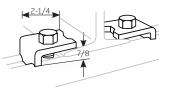


Load rating 1,650 lb per pair

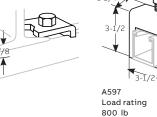


U515 Load rating 800 lb

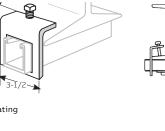
Channel support beam clamps

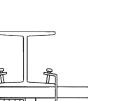


512U Load rating 800 to 1,000 lb



1 - 3/4





U514A



ABB Electrification Canada ULC Installation Products

700 Thomas Avenue Saint-Jean-sur-Richelieu, Quebec J2X 2M9 Tel.: +1 (450) 347 5318 Toll Free: +1 (800) 362 2952 Fax: +1 (450) 347 1976

Regional Sales Offices

Atlantic Provinces

Tel.: +1 (902) 450 1307 Toll Free: +1 (877) 862 4357 Fax: +1 (902) 450 1309

Quebec

Tel.: +1 (450) 466 1102 Toll Free: +1 (800) 465 1399 Fax: +1 (450) 466 1163

Ontario

Tel.: +1 (905) 635 7888 Toll Free: +1 (877) 291 7771 Fax: +1 (905) 635 7889

Manitoba / Saskatchewan

Tel.: +1 (604) 598 9811 Toll Free: +1 (866) 540 8220 Fax: +1 (604) 598 9840

Alberta

Tel.: +1 (780) 424 7092 Toll Free: +1 (888) 664 5666 Fax: +1 (780) 424 7093

British Columbia

Tel.: +1 (604) 598 9811 Toll Free: +1 (866) 540 8220 Fax: +1 (604) 598 9840

tnb.ca.abb.com